

TITAN HS

SOLEMYO OPERA BLUEBUS 24V

For rapid operation of swing gates with leaves of up to 3.7 m (TTN3724HS and TTN3724RHS), 6 m (TTN6024HS and TTN6024RHS) or 450 kg. Surface mounted electromechanical gear motor, 24 Vdc with magnetic encoder.

Guarantees fast manoeuvres: 90° opening in about 12* seconds (versions TTN3724HS and TTN3724RHS) or 19* seconds (versions TTN6024HS and TTN6024RHS)

Reliable

The magnetic encoder keeps the set values stable over time and guarantees precise obstacle detection.

Easy to install

Electrical connections easily accessible from above, thanks to the dedicated access.

Fixing brackets are supplied with the motor.

Versatile

The motor can also be installed in the bottom part of the gate leaf, at a distance of at least 110 mm from the ground.

Practical and safe

Easy convenient key release located in the top part of the motor, allowing the gate leaves to be opened and closed manually in the event of a blackout.

Models TTN3724HS and TTN6024HS are compatible with the Moonclever MC824H control unit, while models TTN3724RHS and TTN6024RHS are compatible with the MC824HR control unit:

- simple programming with a single key;
- self-learning of opening and closing limit positions;
- automatic fault diagnostics;
- programming of pause time;
- pedestrian pass door;
- deceleration during opening and closing;
- double technology obstacle detection;
- operation in event of power failure with optional rechargeable batteries (PS324);
- provision for connecting the latest generation sensitive edges.

*Considering standard installation, excluding acceleration and deceleration.


DESCRIPTION	PCS/PALLET
NON-REVERSIBLE, 24 Vdc, FAST, WITH MAGNETIC ENCODER, FOR SWING GATES WITH LEAVES OF UP TO 3.7 m OR 450 kg	32
REVERSIBLE, 24 Vdc, FAST, WITH MAGNETIC ENCODER, FOR SWING GATES WITH LEAVES OF UP TO 3.7 m OR 450 kg	32
NON-REVERSIBLE, 24 Vdc, FAST, WITH MAGNETIC ENCODER, FOR SWING GATES WITH LEAVES OF UP TO 6 m OR 450 kg	32
REVERSIBLE, 24 Vdc, FAST, WITH MAGNETIC ENCODER, FOR SWING GATES WITH LEAVES OF UP TO 6 m OR 450 kg	32
	NON-REVERSIBLE, 24 Vdc, FAST, WITH MAGNETIC ENCODER, FOR SWING GATES WITH LEAVES OF UP TO 3.7 m OR 450 kg REVERSIBLE, 24 Vdc, FAST, WITH MAGNETIC ENCODER, FOR SWING GATES WITH LEAVES OF UP TO 3.7 m OR 450 kg NON-REVERSIBLE, 24 Vdc, FAST, WITH MAGNETIC ENCODER, FOR SWING GATES WITH LEAVES OF UP TO 3.7 m OR 450 kg REVERSIBLE, 24 Vdc, FAST, WITH MAGNETIC ENCODER, FOR SWING GATES WITH LEAVES OF UP TO 6 m OR 450 kg REVERSIBLE, 24 Vdc, FAST, WITH MAGNETIC ENCODER, FOR SWING GATES

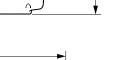
TECHNICAL SPECIFICATION

CODE	TTN3724HS TTN6024HS TTN3724												
ELECTRICAL DATA													
POWER SUPPLY (Vdc)		24	4										
CURRENT DRAW (A)	6	7	6	7									
POWER (W)	1!	50	1'	70									
PERFORMANCE DATA													
SPEED (m/s)	0.032	0.027	0.032	0.027									
FORCE (N)	1900												
WORKING CYCLE (CYCLES/HOUR)		CONTINUOUS CYCLE											
DIMENSIONAL AND GENERAL DATA													
INGRESS PROTECTION (IP)		54	4										
OPERATING TEMP. (°C MIN/MAX)		-20 ÷	+55										
DIMENSIONS (mm)	910x105x170 h	1080x105x170 h	910x105x170 h	1080x105x170									
WEIGHT (kg)	8	9	8	9									


DIMENSIONS



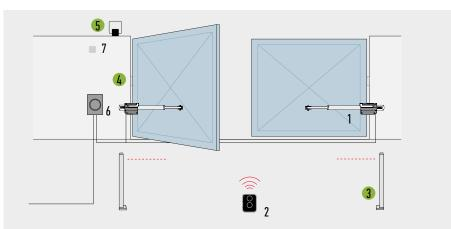




н



CODE	L MAX (mm)	L MIN (mm)	TRAVEL (mm)	W (mm)	H (mm)		
TTN6024RHS - TTN6024HS	1710	1030 680		105	170		
TTN3724RHS - TTN3724HS	1370	860	510	TUJ	170		



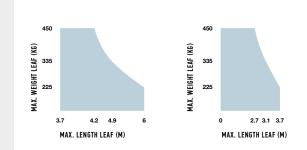
1. MOTOR 2. TRANSMITTER **3.** POST-MOUNTED PHOTOCELLS 4. PHOTOCELLS 5. FLASHING LIGHT 6. CONTROL UNIT 7. DIGITAL OR KEY SWITCH

ACCESSORIES ALSO AVAILABLE IN WIRELESS VERSION Solemyo Air Net System

OPERATING LIMITS

TTN6024RHS - TTN6024HS

TTN3724RHS - TTN3724HS



PLA11

PC./PACK 1

KIT SOLEMYO

GARAGE DOORS

AND BARRIERS.

FOR SOLAR POWERING GATES,

LOCK (OBLIGATORY FOR

The shape and height of the gate and presence of a strong wind can considerably reduce the values shown in the graph.

ACCESSORIES





Nice

PLA10 VERTICAL 12 V ELECTRIC LOCK (OBLIGATORY FOR LEAFS LONGER THAN 3 m). PC./PACK 1

TS HORIZONTAL 12 V ELECTRIC SIGNBOARD. PC./PACK 1 LEAFS LONGER THAN 3 m).

CONTROL SYSTEM AND ACCESSORY COMPATIBILITY TABLE

	CONTROL UNIT/RECEIVER						TF	RANS	MITT	ER	PHOTOCELLS										FLASHING LIGHT						
CODICE	A01 / built-in*	A02 / built-in*	A6F / FLOXI2R*	A700F / FLOXI2R*	*IXM2-IX0 / 09	A500 / FLOXI2R*	A924 / FLOXI2R*	MC424L / 0XI	MC824H / 0XI	MC824HR / 0XI	ERA INTI	ERA ONE	ERA FLOR	NICEWAY	EPS	EPM	EPL	EPSB	EPMB	EPLB	F210	FT210	F210B	FT210B	ELAC	ELDC	WLT
TTN3724HS									٠		٠	٠	٠	٠				•	•	•			•			٠	٠
TTN6024HS									٠		•	٠	٠	٠				•	•	•			•			٠	٠
TTN3724RHS										٠	٠	٠	٠	٠				•	•	•			•			٠	٠
TTN6024RHS										•	•	•	٠	٠				•	•	٠			•			٠	•

*Radio receiver not compatible with the Opera system

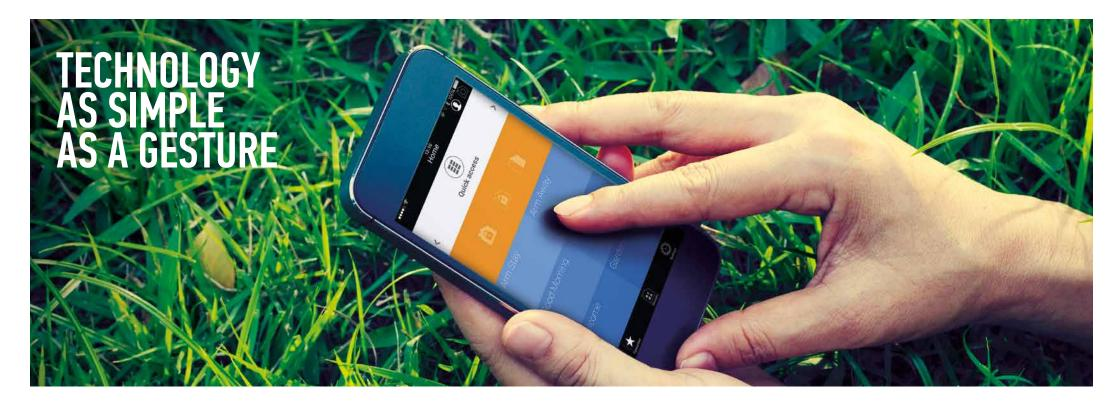


PS324 24 V BATTERY WITH BUILT-IN BATTERY CHARGER. PC./PACK 1



IT4WIFI WI-FI INTERFACE SMART TO MANAGE GATES AND GARAGE DOORS BY SMARTPHONE*

*Not compatible with the Solemyo kit and PS324



NICE, EASY SOLUTIONS FOR HOME AND BUILDING.

SYSTEMS FOR THE AUTOMATION AND CONTROL OF GATES, GARAGE DOORS, BLINDS, SHUTTERS AND ALARM SYSTEMS, WITH INTEGRATED MANAGEMENT USING SMART AND INTUITIVE INTERFACES: PRACTICAL, FUNCTIONAL AND ELEGANT SOLUTIONS TO HELP YOU ENJOY YOUR LIVING SPACES TO THE FULL.





Nice cares for the environment. Using natural paper it avoids excessive use of raw materials and forest exploitation. Waste is reduced, energy is saved and climate quality is improved.

Our products and our technologies are protected with patents, design models and brands. All violations will be prosecuted